

# 22-23 Climate Survey for Campus-based Staff

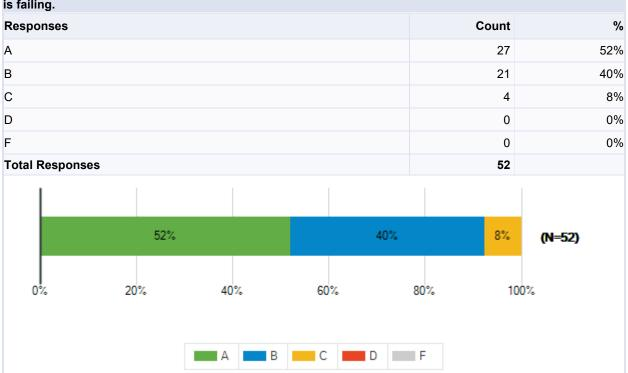
**Survey Results** 

## **Huggins Elementary**

Lamar Consolidated ISD February 1 - 22, 2023



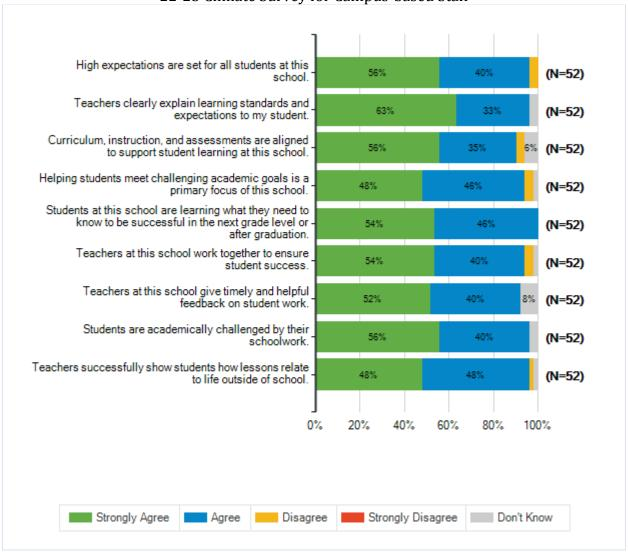
Students receive grades of A, B, C, D or F to report the quality of their work. What grade would you give the overall quality of the education at your school? On this scale, A represents outstanding, C is average and F is failing.



### How strongly do you agree or disagree with each of the following statements?

Below are statements about the quality of education your students receive at this school. As you respond, please think about your experiences this school year.

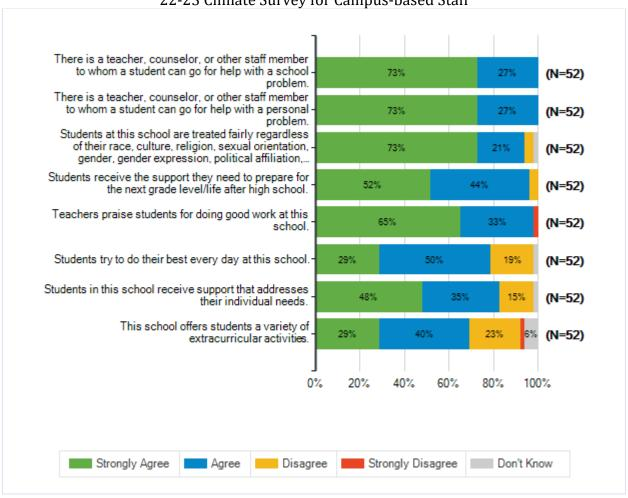
		Strongly Agree	Agree	Disagree	Strongly Disagree	Don't Know	Total Responses
	High expectations are set for	29	21	2	0	0	
(a)	High expectations are set for all students at this school.	56%	40%	4%	0%	0%	52
	Teachers clearly explain	33	17	0	0	2	
(b)	learning standards and expectations to my student.	63%	33%	0%	0%	4%	52
	Curriculum, instruction, and assessments are aligned to	29	18	2	0	3	
(c)	support student learning at this school.	56%	35%	4%	0%	6%	52
	Helping students meet	25	24	2	0	1	
(d)	challenging academic goals is a primary focus of this school.	48%	46%	4%	0%	2%	52
	Students at this school are learning what they need to	28	8 24 0	0	0	0	
(e)	know to be successful in the next grade level or after graduation.	54%	46%	0%	0%	0%	52
	Teachers at this school work	28	21	2	0	1	
(f)	together to ensure student success.	54%	40%	4%	0%	2%	52
	Teachers at this school give	27	21	0	0	4	
(g)	timely and helpful feedback on student work.	52%	40%	0%	0%	8%	52
	Students are academically	29	21	0	0	2	
(h)	challenged by their schoolwork.	56%	40%	0%	0%	4%	52
	Teachers successfully show	25	25	1	0	1	
(i)	students how lessons relate to life outside of school.	48%	48%	2%	0%	2%	52



### How strongly do you agree or disagree with each of the following statements?

Below are statements about the support students receive at school. As you respond, please think about your experiences this school year.

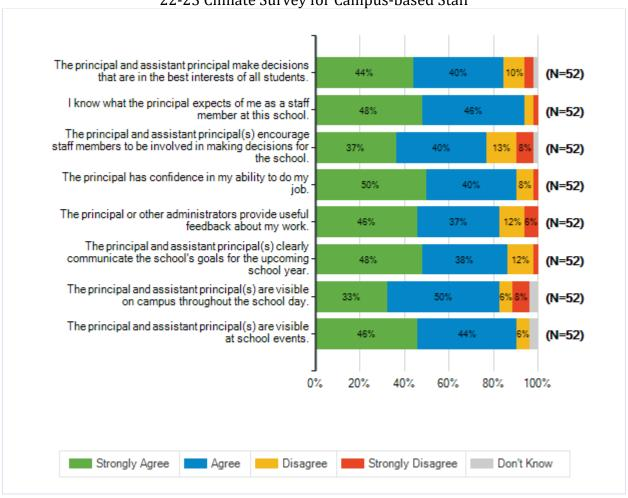
you	ur experiences this school ye	ar.					
		Strongly Agree	Agree	Disagree	Strongly Disagree	Don't Know	Total Responses
	There is a teacher, counselor, or other staff member to	38	14	0	0	0	
(a)	whom a student can go for help with a school problem.	73%	27%	0%	0%	0%	52
	There is a teacher, counselor, or other staff member to	38	14	0	0	0	
(b)	whom a student can go for help with a personal problem.	73%	27%	0%	0%	0%	52
	Students at this school are treated fairly regardless of their race, culture, religion,	38	11	2	0	1	
(c)	sexual orientation, gender, gender expression, political affiliation, physical appearance or ability.	73%	21%	4%	0%	2%	52
	Students receive the support they need to prepare for the	27	23	2	0	0	
(d)	next grade level/life after high school.	52%	44%	4%	0%	0%	52
	Teachers praise students for	34	17	0	1	0	
(e)	doing good work at this school.	65%	33%	0%	2%	0%	52
	Students try to do their host	15	26	10	0	1	
(f)	Students try to do their best every day at this school.	29%	50%	19%	0%	2%	52
	Students in this school	25	18	8	0	1	
(g)	receive support that addresses their individual needs.	48%	35%	15%	0%	2%	52
	This school offers students a	15	21	12	1	3	
(h)	variety of extracurricular activities.	29%	40%	23%	2%	6%	52

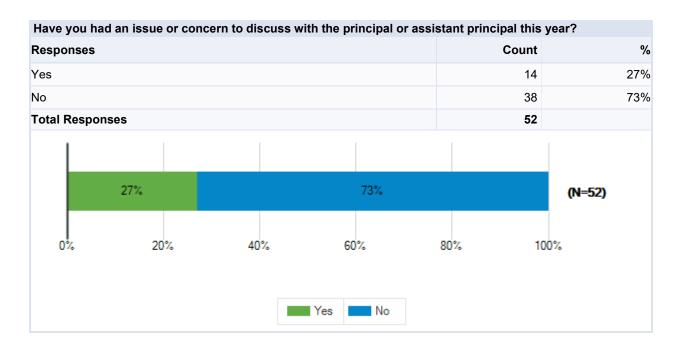


## How strongly do you agree or disagree with each of the following statements?

Below are statements related to your school's leadership. As you respond, please think about your experiences this school year.

exp	periences this school year.						
		Strongly Agree	Agree	Disagree	Strongly Disagree	Don't Know	Total Responses
	The principal and assistant principal make decisions that	23	21	5	2	1	
(a)		44%	40%	10%	4%	2%	52
	I know what the principal	25	24	2	1	0	
(b)	expects of me as a staff member at this school.	48%	46%	4%	2%	0%	52
	The principal and assistant principal(s) encourage staff	19	21	7	4	1	
(c)	members to be involved in making decisions for the school.	37%	40%	13%	8%	2%	52
	The principal has confidence	26	21	4	1	0	
(d)	in my ability to do my job.	50%	40%	8%	2%	0%	52
	The principal or other	24	19	6	3	0	
(e)	administrators provide useful feedback about my work.	46%	37%	12%	6%	0%	52
	The principal and assistant principal(s) clearly	25	20	6	1	0	
(†)	communicate the school's goals for the upcoming school year.	48%	38%	12%	2%	0%	52
	The principal and assistant	17	26	3	4	2	
(g)	principal(s) are visible on campus throughout the school day.	33%	50%	6%	8%	4%	52
	The principal and assistant	24	23	3	0	2	
(h)	principal(s) are visible at school events.	46%	44%	6%	0%	4%	52

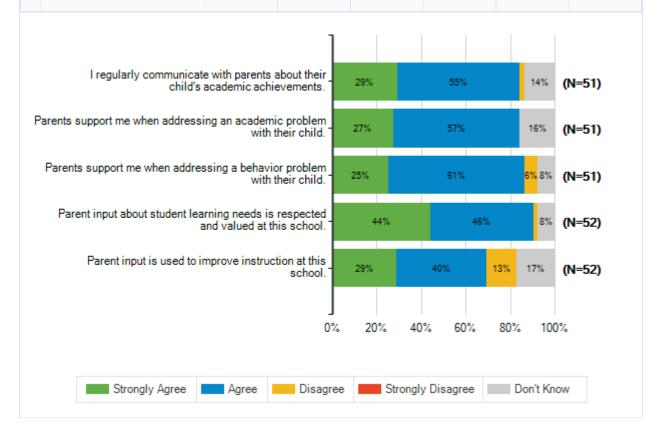




	bsp						
WI	nen you have had an issue o	r concern to	o discuss wit	h a school ad	Iministrator		
		Strongly Agree	Agree	Disagree	Strongly Disagree	Don't Know	Total Responses
	ha ar aha waa ayailahla ta	3	8	0	2	0	
a)	he or she was available to talk to you.	23%	62%	0%	15%	0%	13
	he or she was courteous	5	6	0	3	0	
b)	and listened to your concerns.	36%	43%	0%	21%	0%	14
	he or she responded to	5	6	2	1	0	
c)	your concerns in a professional manner.	36%	43%	14%	7%	0%	14
	he or the received very	4	4	3	2	1	
d)	he or she resolved your concerns.	29%	29%	21%	14%	7%	14
				20 %	02 /6	15%	N=13)
	he or she w	as available t	o talk to you	23%	62%	15%	N=13)
	he or she was cour	teous and list	ened to your _ concerns.	36%	43%	21% (	N=14)
	he or she respor	ided to your c professio	oncerns in a onal manner.	36%	43%	14% 7% (	N=14)
	he or sh	e resolved yo	ur concerns	29%	29% 21%	% 14% 7% <b>(</b>	N=14)
			J	20%	400, 600,	000/ 1000/	
			0%	s 20% 4	40% 60%	80% 100%	•

# How strongly do you agree or disagree with each of the following statements? Below are statements related to family engagement. As you respond, please think about your experiences this school year. Strongly Agree Disagree Strongly Disagree Don't Know Responses I regularly communicate with 15 28 1 0 7

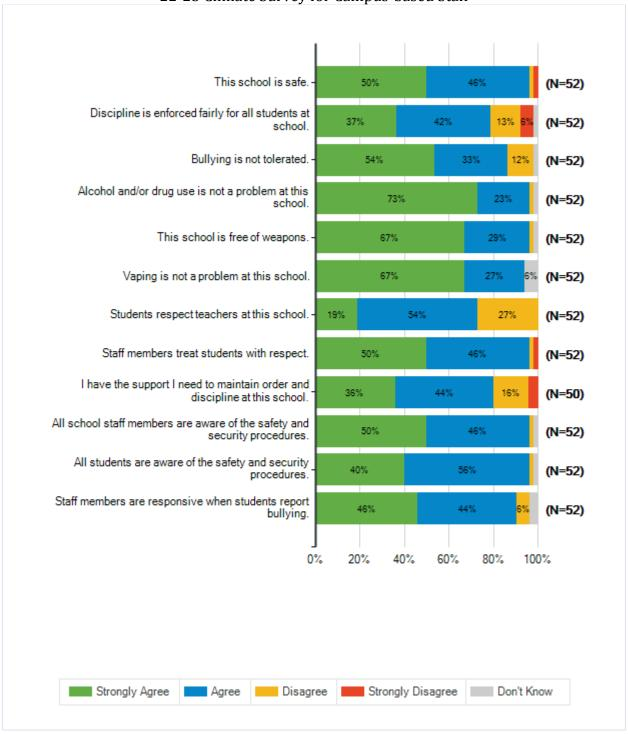
		Agree	Agree	Disagree	Disagree	Don't Know	Responses
	I regularly communicate with	15	28	1	0	7	
(a)	parents about their child's academic achievements.	29%	55%	2%	0%	14%	51
	Parents support me when	14	29	0	0	8	
(b)	addressing an academic problem with their child.	27%	57%	0%	0%	16%	51
	Parents support me when addressing a behavior problem with their child.	13	31	3	0	4	
(c)		25%	61%	6%	0%	8%	51
	Parent input about student	23	24	1	0	4	
(d)	learning needs is respected and valued at this school.	44%	46%	2%	0%	8%	52
	Parent input is used to	15	21	7	0	9	
(e)	improve instruction at this school.	29%	40%	13%	0%	17%	52



## How strongly do you agree or disagree with each of the following statements?

Below are statements related to safety and behavior. As you respond, please think about your experiences this school year.

		Strongly Agree	Agree	Disagree	Strongly Disagree	Don't Know	Total Responses
		26	24	1	1	0	
(a)	This school is safe.	50%	46%	2%	2%	0%	52
	Discipling is enforced fairly for	19	22	7	3	1	
(b)	Discipline is enforced fairly for all students at school.	37%	42%	13%	6%	2%	52
		28	17	6	0	1	
(c)	Bullying is not tolerated.	54%	33%	12%	0%	2%	52
	Alcohol and/or drug use is not	38	12	1	0	1	
(d)	Alcohol and/or drug use is not a problem at this school.	73%	23%	2%	0%	2%	52
	This school is free of	35	15	1	0	1	
(e)	weapons.	67%	29%	2%	0%	2%	52
	Vaping is not a problem at	35	14	0	0	3	
(f)	this school.	67%	27%	0%	0%	6%	52
	Students respect teachers at	10	28	14	0	0	
(g)	this school.	19%	54%	27%	0%	0%	52
	Staff members treat students	26	24	1	1	0	
(h)	with respect.	50%	46%	2%	2%	0%	52
	I have the support I need to	18	22	8	2	0	
(i)	maintain order and discipline at this school.	36%	44%	16%	4%	0%	50
	All school staff members are	26	24	1	0	1	
(j)	aware of the safety and security procedures.	50%	46%	2%	0%	2%	52
	All students are aware of the	21	29	1	0	1	
(k)	safety and security procedures.	40%	56%	2%	0%	2%	52
	Staff members are	24	23	3	0	2	
(I)	responsive when students report bullying.	46%	44%	6%	0%	4%	52

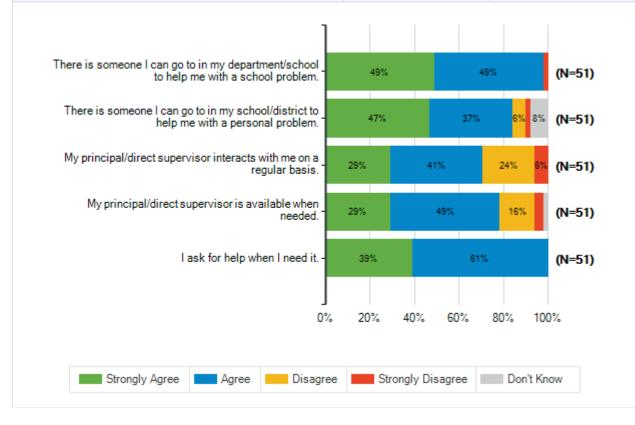


#### How strongly do you agree or disagree with each of the following statements? Below are statements about how your school operates. As you respond, please think about your experiences this school year. **Strongly** Strongly Total Agree Disagree **Don't Know** Disagree **Agree** Responses 13 2 33 0 (a) My instructional materials are in good condition. 49 2% 27% 67% 0% 4% 3 3 I have the materials I need — 8 21 14 (b) such as textbooks, computers 49 and visual aids — to 16% 6% 6% 43% 29% effectively teach my classes. 18 23 9 0 0 (c) My school is kept clean. 50 0% 36% 46% 18% 0% This school is well-13 30 6 1 0 maintained, with working air (d) conditioning and heat, 50 12% 2% 0% 26% 60% adequate lighting, and wellkept grounds. My instructional materials are in good condition. -27% 67% (N=49)I have the materials I need - such as textbooks. computers and visual aids - to effectively teach my 29% (N=49)My school is kept clean. -36% (N=50)This school is well-maintained, with working air conditioning and heat, adequate lighting, and-26% (N=50)well-kept grounds. 0% 20% 40% 60% 80% 100% Agree Strongly Agree Disagree Strongly Disagree Don't Know

#### How strongly do you agree or disagree with each of the following statements? Below are statements related to faculty relations and support. As you respond, please think about your experiences this school year. **Strongly** Strongly Total Agree Disagree **Don't Know** Disagree **Agree** Responses 23 27 0 1 Collaboration is encouraged (a) among teachers and staff at 52 44% 52% 2% 0% 2% this school. 2 I feel respected and 24 20 6 0 (b) supported by the principal 52 and other administrators at 46% 12% 4% 0% 38% this school. 27 24 0 0 1 I feel respected and (c) supported by other teachers 52 52% 2% 46% 0% 0% at this school. 24 22 0 0 (d) I enjoy working at this school. $\frac{}{46\%}$ 52 42% 12% 0% 0% Collaboration is encouraged among teachers and staff 44% 52% (N=52)at this school. I feel respected and supported by the principal and 46% (N=52)other administrators at this school. I feel respected and supported by other teachers at 52% (N=52)this school. I enjoy working at this school. 46% (N=52)0% 20% 40% 60% 80% 100% Strongly Agree Agree Disagree Strongly Disagree Don't Know

# How strongly do you agree or disagree with each of the following statements? Below are additional statements about staff support. As you respond, please think about your experiences this school year.

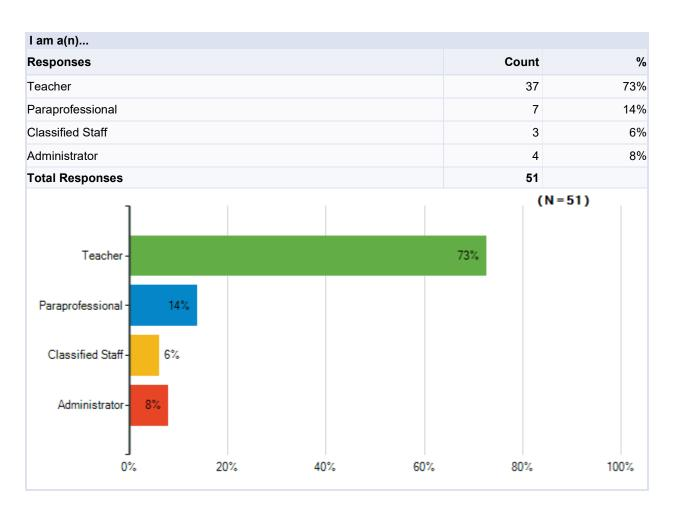
		Strongly Agree	Agree	Disagree	Strongly Disagree	Don't Know	Total Responses
	There is someone I can go to in my department/school to	25	25	0	1	0	
(a)		49%	49%	0%	2%	0%	51
	(h) in my school/district to help	24	19	3	1	4	
(b)		47%	37%	6%	2%	8%	51
	My principal/direct supervisor	15	21	12	3	0	
(c)	interacts with me on a regular basis.	29%	41%	24%	6%	0%	51
	My principal/direct supervisor	15	25	8	2	1	
(d)	My principal/direct supervisor is available when needed.	29%	49%	16%	4%	2%	51
		20	31	0	0	0	
(e)	I ask for help when I need it.	39%	61%	0%	0%	0%	51



#### How strongly do you agree or disagree with each of the following statements? Below are additional statements about the professional development you have received throughout your time with Lamar CISD. **Strongly** Strongly Total Agree Disagree **Don't Know** Disagree **Agree** Responses 16 32 3 0 1 LCISD offers quality (a) professional development 52 31% 62% 6% 0% 2% opportunities. I have been provided with professional development 28 6 1 1 16 (b) opportunities and/or training to meet the current 52 31% 54% 12% 2% 2% requirements and expectations of my job. 0 16 31 4 1 I feel prepared to meet the 52 needs of my students. 31% 0% 60% 8% 2% 13 26 11 1 1 I am provided resources to (d) meet the needs of my 52 25% 50% 21% 2% 2% students. LCISD offers quality professional development 31% 62% (N=52)opportunities. I have been provided with professional development opportunities and/or training to meet the current -31% 54% requirements and expectations of my job. I feel prepared to meet the needs of my students. -31% 60% (N=52)I am provided resources to meet the needs of my 25% 50% (N=52)students. 0% 20% 40% 60% 80% 100% Strongly Agree Disagree Strongly Disagree Don't Know Agree

#### **Overall Perceptions of Equity** Thinking about Lamar CISD, how strongly do you agree or disagree with each of the following statements? Strongly Strongly **Total** Agree Disagree **Don't Know** Agree Disagree Responses 21 27 0 3 1 All students have equitable (a) access and opportunity to 52 40% 0% 52% 2% 6% succeed. 2 10 26 6 8 The district distributes (b) resources equitably to all 52 19% 50% 12% 4% 15% schools in the district. The district equitably 17 33 0 0 2 represents students and (c) families of diverse 52 33% 63% 0% 0% 4% backgrounds. 18 30 1 2 1 (d) The district treats students equitably. 52 35% 58% 2% 2% 4% 18 0 7 27 0 Curriculum materials are 52 culturally diverse. 35% 52% 0% 0% 13% All students have equitable access and opportunity to 40% 52% (N=52)succeed. The district distributes resources equitably to all 19% 50% 15% (N=52)schools in the district. The district equitably represents students and 33% 63% (N=52)families of diverse backgrounds. The district treats students equitably. -35% 58% (N=52)Curriculum materials are culturally diverse. -13% 35% 52% (N=52)0% 20% 40% 60% 80% 100% Strongly Agree Agree Disagree Strongly Disagree

#### **Culture and Climate** Thinking about your school, how strongly do you agree or disagree with each of the following statements? Strongly Strongly Total Agree Disagree **Don't Know** Agree Disagree Responses School leaders and staff at 32 20 0 0 0 (a) my student's school are welcoming to families of all 52 62% 38% 0% 0% 0% cultures. School leaders and staff at 32 19 0 0 1 my student's school are 52 welcoming to families of all 62% 37% 0% 0% 2% economic backgrounds. School leaders and staff at 32 19 0 0 1 my student's school are welcoming to families of all 52 62% 37% 0% 0% 2% races/ethnicities. School leaders and staff at 32 18 0 0 2 my student's school are welcoming to families of all 52 62% 35% 0% 0% 4% religions. School leaders and staff at 32 18 0 0 2 my student's school are (e) welcoming to families who 52 62% 35% 0% 0% 4% speak languages other than English. School leaders and staff at my student's school are 62% (N=52)welcoming to families of all cultures. School leaders and staff at my student's school are 62% (N=52)welcoming to families of all economic backgrounds. School leaders and staff at my student's school are 62% (N=52)welcoming to families of all races/ethnicities. School leaders and staff at my student's school are 62% 35% (N=52)welcoming to families of all religions. School leaders and staff at my student's school are welcoming to families who speak languages other than -62% (N=52)English. 0% 20% 40% 60% 80% 100% Strongly Agree Agree Disagree Strongly Disagree Don't Know

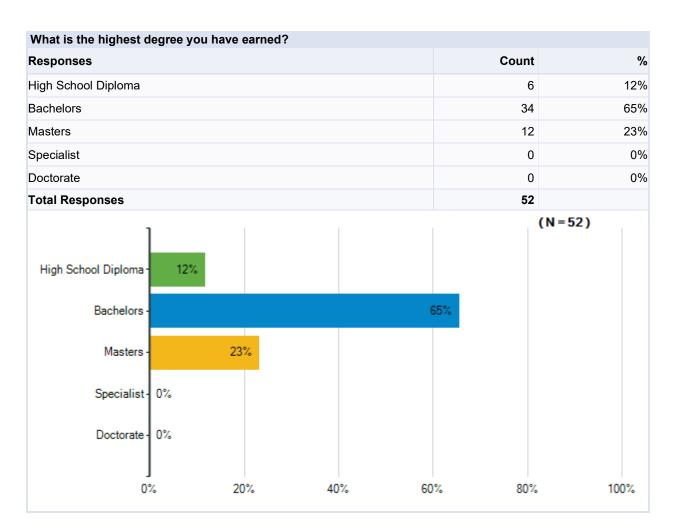


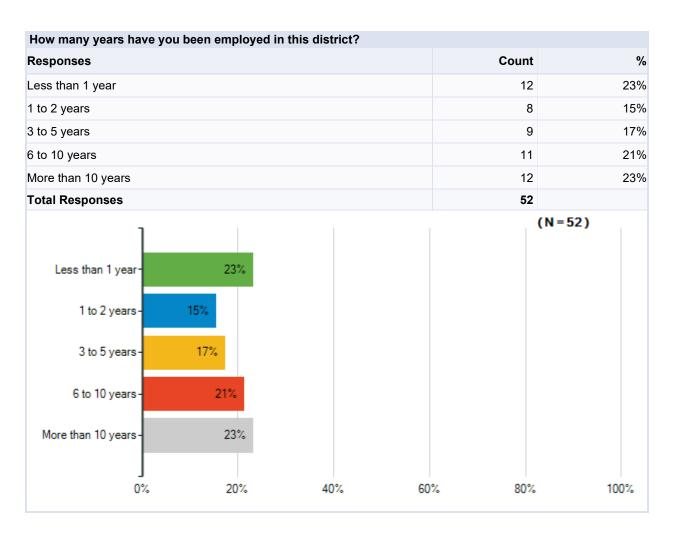
Count  3 8 7 6 6 6 7 9 0 0 0 0	% 10% 26% 23% 19% 19% 23% 0% 0%
8 7 6 6 7 9 0 0	26% 23% 19% 19% 23% 29% 0% 0%
7 6 6 7 9 0 0	23% 19% 19% 23% 29% 0% 0%
6 6 7 9 0 0	19% 19% 23% 29% 0% 0%
6 7 9 0 0	19% 23% 29% 0% 0%
7 9 0 0	23% 29% 0% 0%
9 0 0	29% 0% 0%
0 0 0	0% 0% 0%
0	0% 0%
0	0% 0%
0	0%
U	Λ0/
0	0%
0	0%
0	0%
0	0%
31	
46	
(N=3	1)
	100%
	80%

**Note:** Multiple answers per participant possible. Percentages added may exceed 100 since a participant may select more than one answer for this question.

What subject areas do you teach?					
Responses				Count	Q
anguage Arts				19	589
Mathematics				13	399
Science				13	39
Social Studies				19	58'
Foreign Languages				0	0
Art, Music, Other Performing Arts				1	3
Special Education				3	9
English Language Learners				4	12
Physical Education				3	9
Career/Vocational				0	0'
Not Applicable				1	3'
Other (Please specify)				3	9
Total Unique Responses				33	
Total Responses				79	
Language Arts  Mathematics Science Social Studies Foreign Languages  Art, Music, Other Performing Arts Special Education English Language Learners Physical Education Career/Vocational Not Applicable 3% Other (Please specify)		39% 39%	58%	( N = 3:	3)
0%	20%	40%	60%	80%	100%

**Note:** Multiple answers per participant possible. Percentages added may exceed 100 since a participant may select more than one answer for this question.





Responses			Count	%
Asian			0	0%
Native Hawaiian or Pacific Islander			0	0%
Black or African American			1	2%
Multi-Racial			1	2%
Hispanic or Latino			9	18%
White			38	78%
American Indian and Alaska Native			0	0%
Total Responses			49 (N=49	١
Asian - Native Hawaiian or Pacific Islander - Black or African American- Multi-Racial - Hispanic or Latino-	0% 2% 2%			
White-			78%	
American Indian and Alaska Native	0%			
		1		